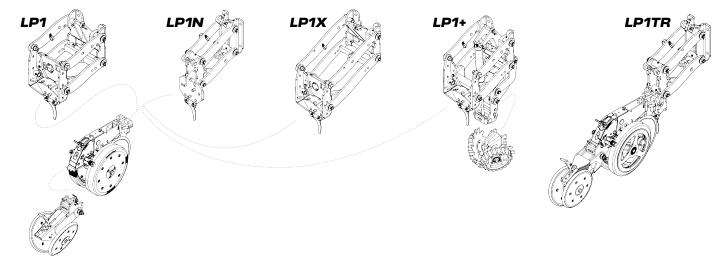


LASERPRO1™ ROW UNITS DO NOT INCLUDE, BUT OFFER COMPATIBILITY*

WITH MOST AGLEADER & PRECISION PLANTING PRODUCTS ALONG WITH

MOST AFTERMARKET FERTILIZER APPLICATORS, CLOSING WHEELS, ROW CLEANERS, ETC.



*NOTE: NOT ALL PRODUCTS WILL WORK TOGETHER ON ALL MODELS. NOT ALL AFTERMARKET ATTACHMENTS ARE DESIGNED WITH FULL LP1 & LP1N COMPATIBILITY. NO DIRECT AFFILIATION CLAIMED WITH ANY 3RD PARTY COMPANIES.



401 W 20TH STREET • STORM LAKE, IA 50588 Tel: 712.213.5100 • Toll: 888.218.5373 • 712.213.5109 WWW.HARVEST-INTERNATIONAL.COM






HARVEST INTERNATIONAL INC

INTRODUCING THE LASER PRO 1: A NEW GENERATION OF ROW UNIT.

LASER CUT, HIGH TENSILE STEEL OFFERS A MAXIMUM DURABILITY ROW UNIT FOR PRECISION & HIGH SPEED PLANTING.
WHEN IT COMES TO DURABILITY, CONSISTENCY, & SERVICEABILITY, THE LASERPRO1 IS THE GROUNDBREAKING CONTENDER









YOUR NEXT HARVEST STARTS HERE, WITH ROW UNITS BUILT TO CONQUER

DESIGNED TO INTEGRATE WITH THE LATEST PRECISION AG SEED METERS & PLANTING TECHNOLOGY

FEATURES

TAPERED ULTRADUTY BUSHING ADJUSTMENT

Dry-lubricated polymer; adjusts in seconds

LASER CUT HIGH-TENSILE STEEL
Unparalleled consistency & durability

ROBUST PARALLEL LINK ARM ASSEMBLY

Reinforced by 1" high yield pivot shaft

4 BUILT-IN DOWNPRESSURE BRACKETS

DeltaForce & AgLeader down pressure support

5 INTEGRATED GAUGE WHEEL CAMBER ADJUSTMENT

Quickly adjust wheel angle to remain true to discs

6 LATERAL GAUGE WHEEL ALIGNMENT

7 QUICKRELEASE[™] CLOSING WHEEL MOUNT Remove or exchange closing wheels quickly

B LATERAL CLOSING WHEEL ALIGNMENT

REINFORCED CLOSING TAIL

Improved for high speed & rough terrain

4.5" OR 3" STANDARD CLOSED GAUGE WHEELS 2.5"/3"/4.5" MudSmith upgrades available

1 STANDARD EXAPTA VALION SEED TUBE PROTECTOR

STANDARD 15" 3.5MM DISC OPENERS

Angled at 12.5° for improved performance

VARIOUS VAPPLY SUPPORT OPTIONS AVAILABLE

MINI-HOPPER & SEED BOX SUPPORT OPTIONS

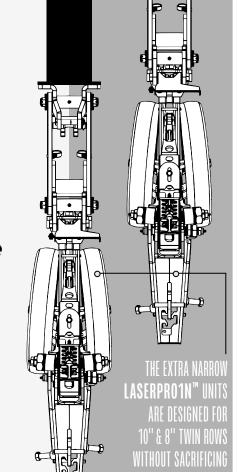
7 8 12

THE LASERPRO1™ ROW UNIT WAS

developed from the ground up as an answer to many of the challenges voiced by progressive growers in a market where advanced planting technology outpaced the equipment that moved it through the field.

Now the LASERPRO1™ is ready to outlast & outperform.

UltraPlant Model: PB4010S2



STRENGTH & PRECISION



Narrow LaserPro1N for more room to work Ideal for narrow row spacings



GREASELESS GAUGE WHEEL ARMS + SIMPLE LATERAL ADJUST
Camber adjustment to keep openers true to gauge whee



QUICKRELEASE™ CLOSING WHEEL MOUNT
Fast service or closing wheel swap. Pictured with H-I FurrowSpike



LASERPRO1 facilitates a wide range of aftermarket attachments
Compatible with most aftermarket closing wheels & row cleaners



10" row spacing LaserPro1TR



LASERPR01 + integrated LASERSWEEP™ row cleaner
Integrated X-plate mount with no in-field row unit interference



EXTREME HEAVY DUTY PARALLEL LINK ARMS
Tapered oil-infused poly bushings & solid steel anti-twist sha